Focused value creation

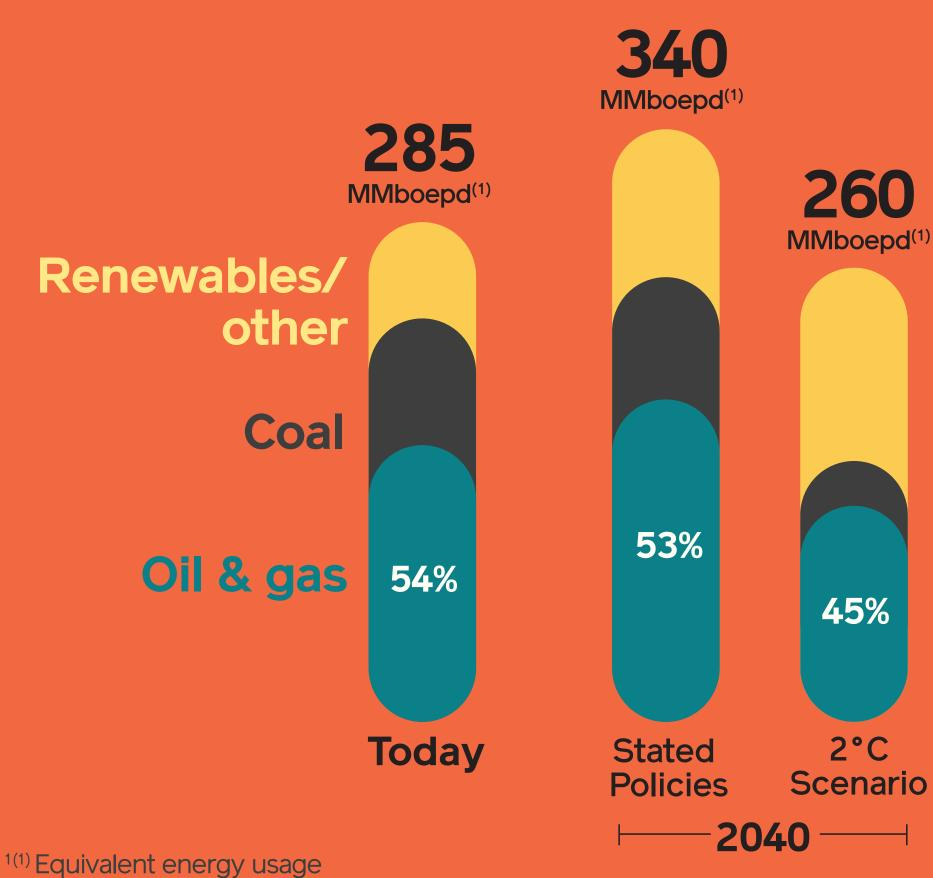
Lundin Energy

Shareholder Town Hall Meeting 18 March 2021





World Energy Usage



Lundin Energy

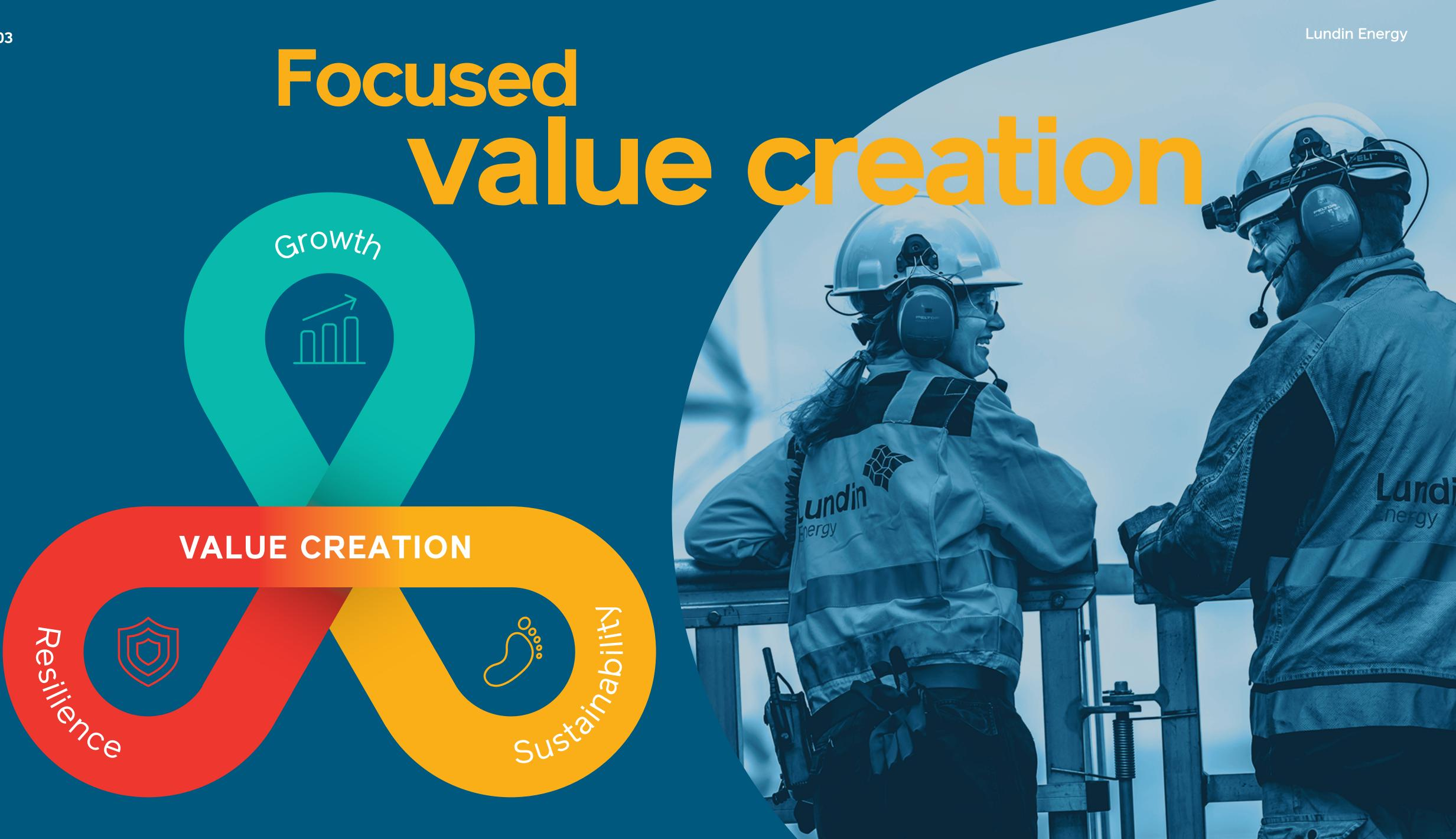
THE COMPANY OF THE PARTY OF

World requires significant new oil supplies

Up to MMbbls/d by 2040

Source: IEA World Energy Outlook 2020







Lundin Energy

We are a leading **independent E&P** company, operating purely on the **Norwegian Continental Shelf**

Carbon Neutral from 2025

USD/boe
Average 2021-2026
FCF breakeven
oil price

Dividend 188 USD/share

Note: All guidance is related to the 2021 CMD presentation



Organic value creation through innovation



GEO CORAL

Lundin Energy

Subsurface expertise Unlocking new plays Testing new reservoirs Leveraging latest technology

Production Growth

Delivering production guidance or better for





Lundin Energy





with upsides/ new projects









Resilence

Low opex



USD/boe long term High margin barrels

USD/boe FCF breakeven oil price¹





Net debt/ EBITDAX¹

Strong FCF Generation



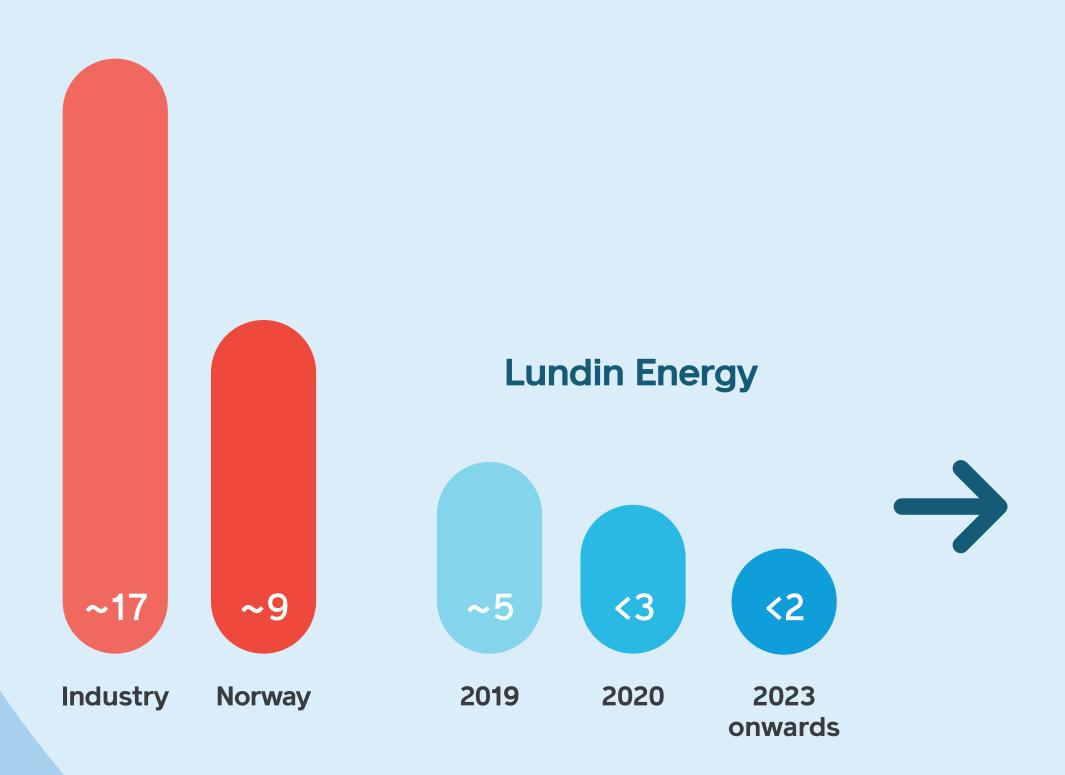
Bn USD pre-dividend¹

2021-2026

Note: All guidance is related to the 2021 CMD presentation

Sustainable and low carbon operations

Carbon intensity kg CO₂/boe



Lundin Energy

Lundin Energy's carbon intensity will be >10x better than world average

Carbon Sector States of the sector of the se

Top quartile ESG ratings



Key Assets

....

 $\times\!\!\times$


Production/Development

 \mathbf{X}

 $\times \times$



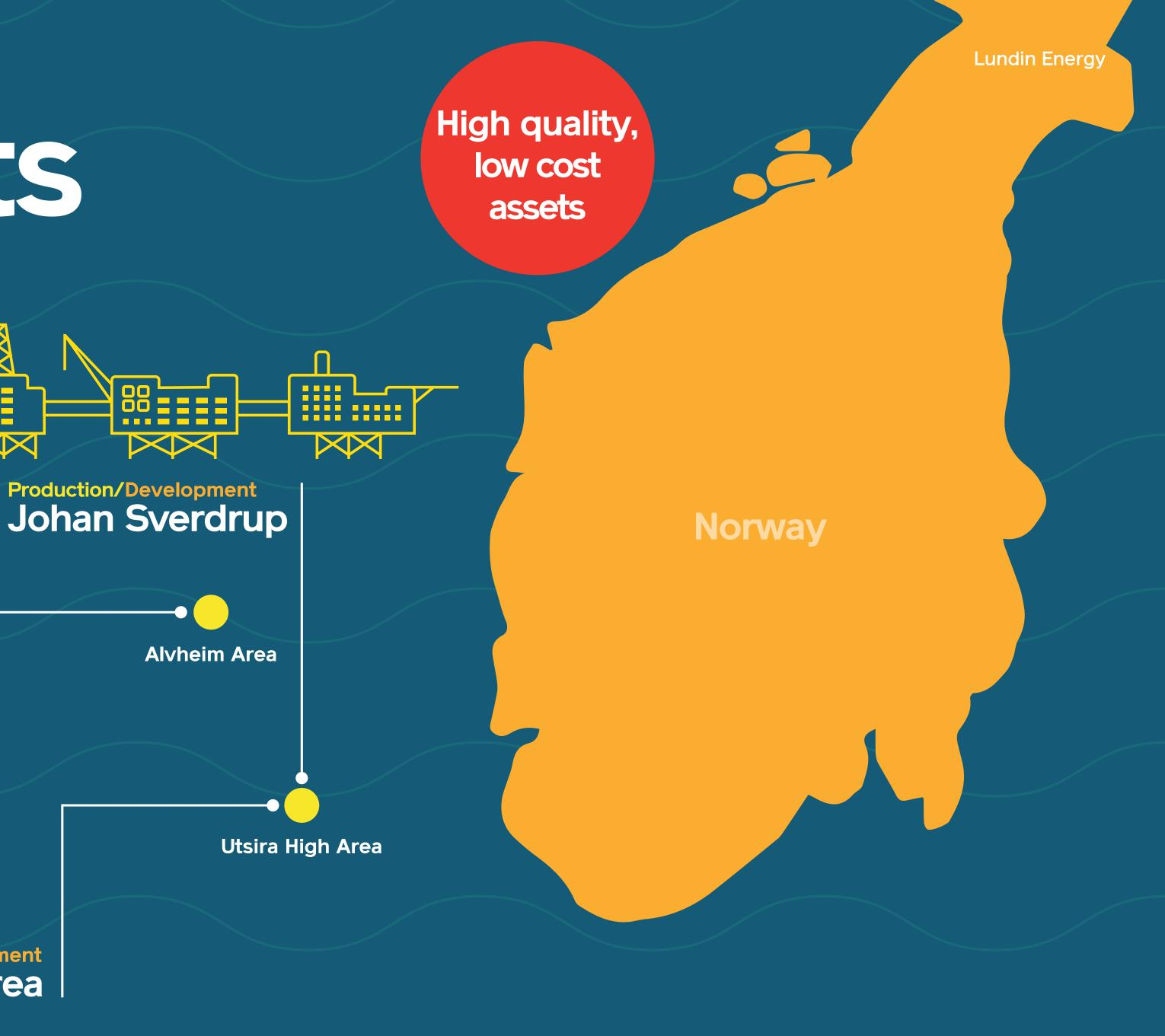
Production / Development Alvheim Area



......

 \times

Production / Development Greater Edvard Grieg Area





Lundin Energy


Phase 1 increased plateau production


535 Mbopd from mid-2021

~ 100 Mbopd added capacity since first oil

Excellent reservoir performance

Mbopd/well









Lundin Energy

Carbon Footprint <0.2 kg CO₂/boe

Full field production capacity

720 Mbopd

Operating costs



Gross resources



Full field breakeven price

USD/boe

Greater Edvard Grieg Area



Lundin Energy

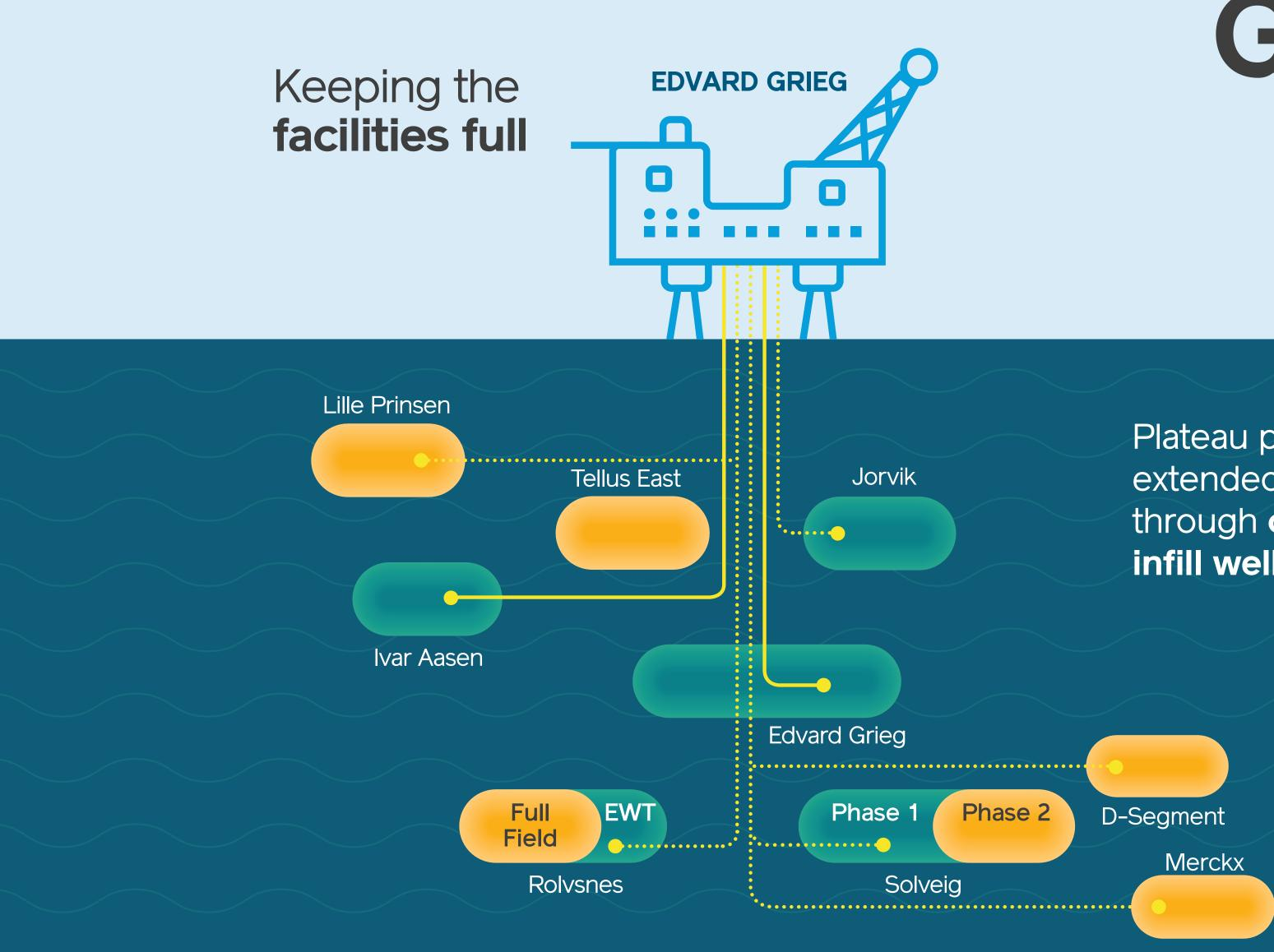
9 wells in 2021 maturing

MMboe net

¹ Per SPE/PRMS definitions. Includes Edvard Grieg, Solveig, Rolvsnes and further discoveries/prospects within tie-back distance ² Unrisked best estimate prospective resources

A CONTRACT OF A





Lundin Energy

Greater Edvard Grieg Area

Plateau production extended by **5 years** through **outperformance**, **infill wells and tie-backs**







Northern North Sea Horda

Alvheim Area

Utsira High Area 🔵

Sele High 🔵

Southern North Sea

projects underway

potential new projects ~200 MMboe net resources

remaining exploration wells in 2021 targeting >300 MMboe net unrisked resources

Lundin Energy



16

Focused Value creation

- Delivering on our growth strategy
- Resilient low operating cost and strong free cash flow business
- Delivering material, sustainable and growing dividend
- Carbon neutral operations from 2025

Lundin Energy



Growth

VALUE CREATION









Thank you

www.lundin-energy.com



Access Lundin Energy's latest information by downloading the Lundin Energy App





